### **Towards a National Health Service**

Presentation to Prime Minister of India on behalf of National Advisory Council 2005, New Delhi "If you dump all the drugs and formulations listed in *Materia Medica* into the ocean, mankind will be that much better off and fish will be that much worse off"

#### Achievements Through The Years - 1951-2000

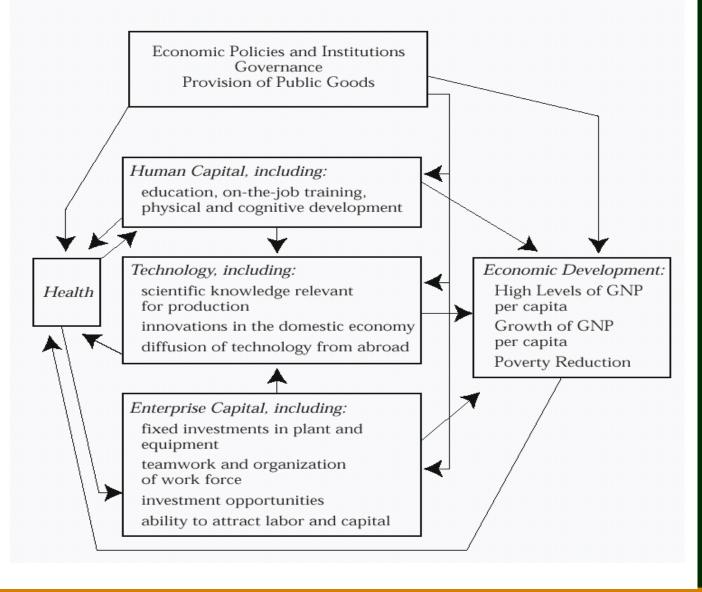
Indicator	1951	1981	2000
Demographic Changes			
Life Expectancy	36.7	54	64.6(RGI)
Crude Birth Rate	40.8	33.9(SRS)	26.1(99 SRS)
Crude Death Rate	25	12.5(SRS)	8.7(99 SRS)
IMR	146	110	70 (99 SRS)
Epidemiological Shifts			
Malaria (cases in million)	75	2.7	2.2
Leprosy cases per 10,000 population	38.1	57.3	3.74
Small Pox (no. of cases)	>44,887	Eradicated	
Guinea worm ( no. of cases)		>39,792	Eradicated
Polio		29709	265
Infrastructure			
SC/PHC/CHC	725	57,363	1,63,181 (99-RHS)
Dispensaries & Hospitals (all)	9209	23,555	43,322 (95–96-CBHI)
Beds (Pvt & Public)	117,198	569,495	8,70,161 (95-96-CBHI)
Doctors (Allopathy)	61,800	2,68,700	5,03,900 (98-99-MCI)
Nursing Personnel	18,054	1,43,887	7,37,000 (99-INC)
Source: National Health Policy – 2002			

### **Difference Between Actual and Sustainable Number of Physicians**

GDP group	Country	Physicians per 10,000 population			
		Actual	Sustainable	Excess or shortage	
GDP less than US	Brazil	4.6	3.2	+1.4	
\$ 800 per capita	Egypt	5.5	1.6	+3.9	
	India	2.1	0.6	+1.5	
	Indonesia	0.3	0.7	-0.4	
	Iran	3.1	3.1	0.0	
	Pakistan & Bangladesh	3.9	1.2	+2.7	
	Philippines	3.5	1.3	+2.2	
	Sri Lanka	2.5	1.2	+1.3	
GDP US \$ 800 to US \$ 2,000 per capita	Greece	16.7	9.0	+7.7	
	Ireland	11.8	11.0	+0.8	
	Romania	13.1	9.0	+4.1	
	Venezuela	9.3	8.6	+0.7	
GDP over US	Australia	13.9	26.5	-12.7	
\$2,000 per capita	Federal Republic of Germany	17.7	29.0	-11.3	
	Japan	11.4	16.1	-4.7	
	United Kingdom	13.3	18.5	-5.2	
	United States of America	15.5	49.0	-33.5	
Source: WHO Technical Report – Migration of Physicians and Nurses (1979)					

### **Macroeconomics and Health**

#### Figure 1. Health as an Input into Economic Development



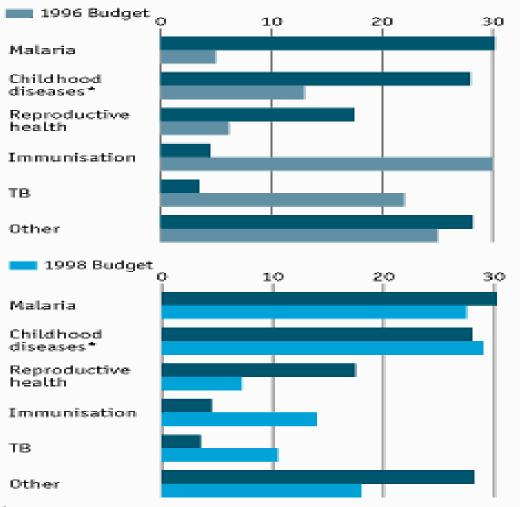
### **GDP Per-capita, Health Expenditure DALE Rankings**

Country	GDP per capita (in PPP terms - \$)	Health Expenditure per capita ranking (in \$ terms)	Health Level Ranking (DALE)	
Low Income Countries				
Sri Lanka	3530	138	76	
Indonesia	3043	154	103	
Pakistan	1928	142	124	
Egypt	3635	115	115	
India	2358	133	134	
Middle Income Countries				
Russian Federation	8377	75	91	
South Africa	9401	57	160	
Brazil	7625	54	111	
OECD Countries				
United States	34142	1	24	
France	24223	4	3	
Germany	25103	3	22	
Japan	26755	13	1	
United Kingdom	23509	26	14	
Sources: The World Health Report – 2000 and UNDP Human Development Report – 2002 (UNDP)				

### **Allocation vs Prioritization**

#### A better match

Morogoro disease burden, % of total 1992-95 Years of life lost, %



\*Incl. pneumonia, diarrhoea, malnutrition, measles and malaria Source: Tanzania Essential Health Interventions Project

### **Limits to Modern Medicine**

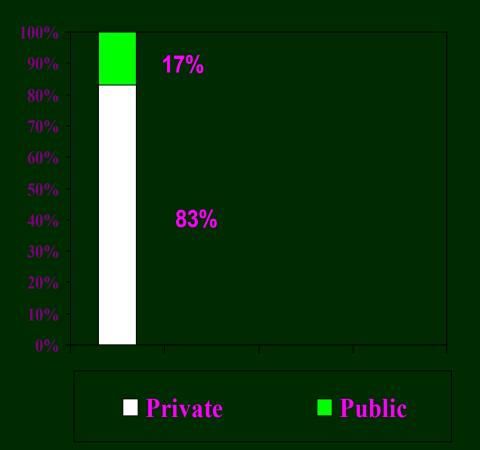
Spectacular Advances – Low Cost	Nutrition, Immunization, Antibiotics, Aseptic surgery, Maternal and child care, Healthy life styles
Grey Areas – High Cost	Degenerative diseases, Autoimmune diseases, Malignancies
Dark Areas	Idiopathic, Iatrogenic, Hospital Infections, Progressive, irreversible disorders

# **Health Financing**

	1990	1999
Public health expenditure	1.3% GDP	0.9% GDP
Union budgetary allocation	1.3%	1.3%
States' budgetary allocation	7%	5.5%
Total per-capita public health expenditure	Rs 200 (15% U States)	nion, 85%

### **Public Health vs Total Health Expenditure**

- Total Health Expenditure
  5.2% GDP
- Comparable countries:
  - o Cambodia
  - o Burma
  - o Afghanistan
  - o Georgia



Public Health Expenditure among Various Countries					
Country	Public health expenditure as share of GDP	Private health expenditure as share of GDP			
Norway	6.5	1.1			
Sweden	6.2	1.8			
Japan	5.9	1.8			
United Kingdom	5.9	1.4			
United States	5.8	7.3			
Egypt	1.8	2.3			
Sri Lanka	1.8	1.9			
India	0.9	4.3			

### **Allocations in Public Health Expenditure**

Consumption Exp	97%
Capital Exp	3%
Salaries	60%
Material & supplies	35%
Curative Services	60%
Public health & family welfare	26%
Miscellaneous & Administration	14%

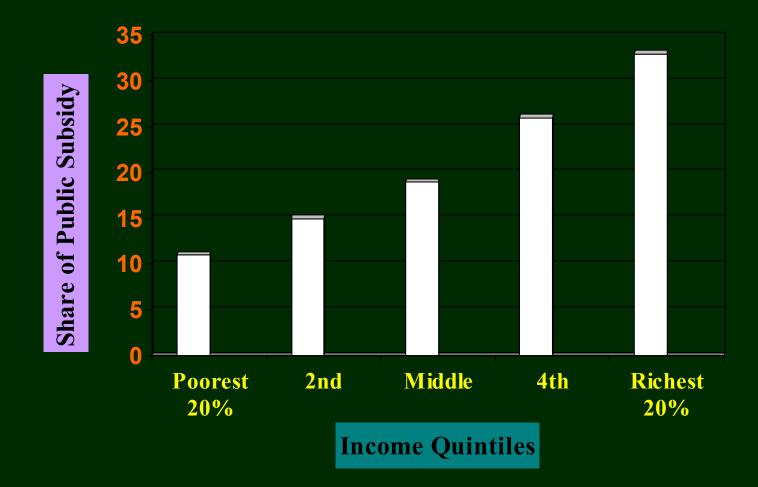
### **Health Financing & Inequity**

• Curative services favour the rich

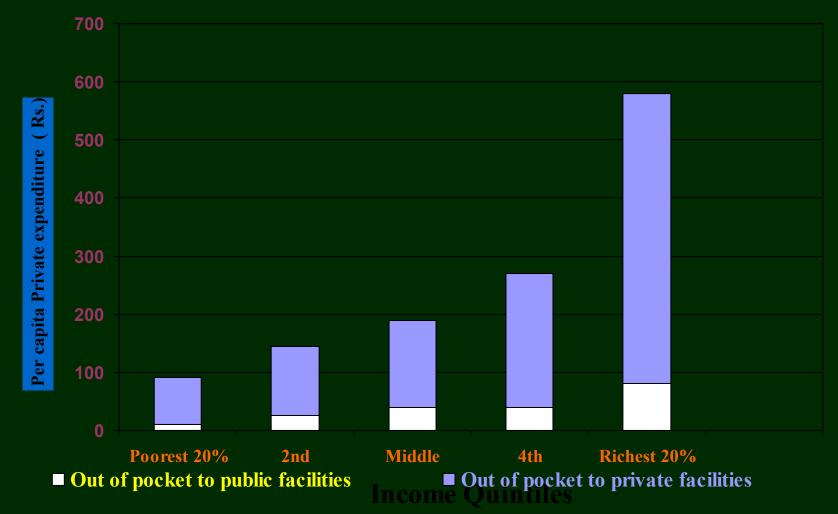
• For every Re 1 spent on poorest 20% population,

Rs 3 spent on the richest quintile

### Proportion of Public Expenditures on Curative Care, by Income Quintile, All India, 1995-96



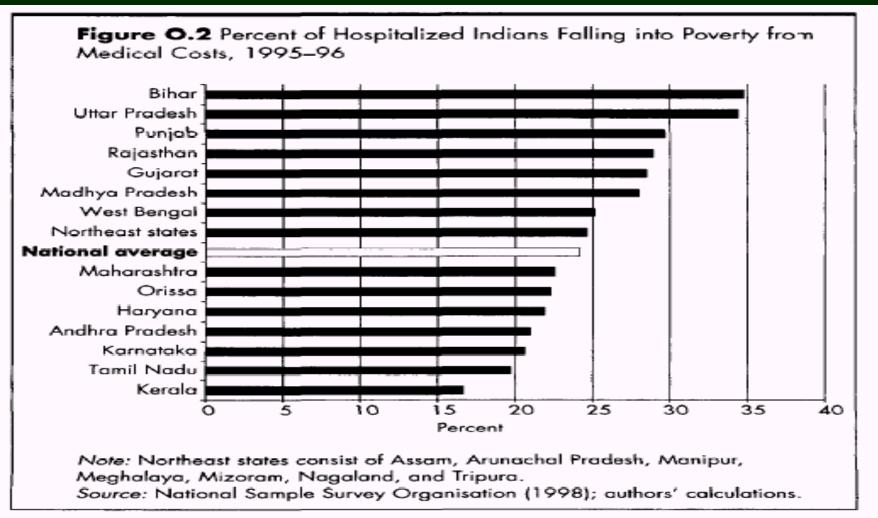
### Out-of-Pocket Payments for Health and Household Income, All India, 1995-96



### **Hospitalization – Financial Stress**

- Only 10% Indians have some form of health insurance, mostly inadequate
- Hospitalized Indians spend 58% of their total annual expenditure on health care
- Over 40% of hospitalized Indians borrow heavily or sell assets to cover expenses
- Over 25% of hospitalized Indians fall below poverty line because of hospital expenses

### Percent of Hospitalized Indians falling into Poverty



17

# Public – Private sector use for patient care – All India (percentage distribution)

	Rı	ıral	Urban		
	1986 – 87	1995 – 96	1986 – 87	1995 – 96	
Outpatient care					
Public Sector	25.6	19.0	27.2	19.0	
Private Sector	74.5	80.0	72.9	81.0	
Inpatient care					
Share of public sector	59.5	45.2	60.3	43.1	
Share of private sector	40.3	54.7	39.7	56.9	
Courses Dovid II Datara Abda C. Varbaak Daabrai D. Charman C. N.V. Damana I ant II					

Source: David.H.Peters, Abdo.S.Yazbeck, Rashmi R. Sharma, G.N.V. Ramana, Lant H. Pritchett, Adam Wagstaff, Better Health System For India's Poor: Findings Analysis and Options, The World Bank, 2002, Washington. p.5

### **Differentials in Health Status Among States**

Sector	Population BPL (%)	IMR/ Per 1000 Livr Births (1999 – SRS)	<5Mortality per 1000 (NFHS II)	Weight For Age - % of Children Under 3 years (,2SD)	MMR / Lakh (Annual Report 2000)	Leprosy cases per 10000 population	Malaria +ve Cases in year 2000 (in thousands )
India	26.1	70	94.9	47	408	3.7	2200
Rural	27.09	75	103.7	49.6	I	-	-
Urban	23.62	44	63.1	38.4	-	-	-
Better Perform	ing States						
Kerala	12.72	14	18.8	27	87	0.9	5.1
Maharashtra	25.02	48	58.1	50	135	3.1	138
Tamil Nadu	21.12	52	63.3	37	79	4.1	56
Low Performing States							
Orissa	47.15	97	104.4	54	498	7.05	483
Bihar	42.60	63	105.1	54	707	11.83	132
Rajasthan	15.28	81	114.9	51	607	0.8	53
UP	31.15	84	122.5	52	707	4.3	99
MP	37.43	90	137.6	55	498	3.83	528
Source: National Health Policy, 2002							

### Major Indian States, by Stage of Health Transition and Institutional Capacity

Stage of Transition, Degree of Capacity	States	India's Population (percent)
Middle to late transition, moderate to high capacity	Kerala, Tamil Nadu	9.1
Early to middle transition, low to moderate capacity	Maharashtra, Karnataka, Punjab, West Bengal, Andhra Pradesh, Gujarat, Haryana	39.1
Very early transition, very low to low capacity	Orissa, Rajasthan, Madhya Pradesh, Uttar Pradesh	33.1
Special cases: instability, high to very high mortality, civil conflict, poor governance	Assam, Bihar	13.3

Note: Major Indian states are those with a population of at least 15 million. The estimates were made before bifurcation, so Bihar includes the recently created state of Jharkhand, Madhya Pradesh includes Chattisgarh, and Uttar Pradesh includes Uttaranchal

Source: David.H.Peters, Adbo.S.Yazbeck, Rashmi R. Sharma, G.N.V. Ramana, Lant H. Pritchett, Adam Wagstaff, Better Health System for India's Poor: Findings Analysis and Options, The World Bank, 2002, Washington. p.8

### **Strengths & Opportunities**

- Large skilled health manpower
- Significant research capability
- Growing hospital infrastructure
- Mature pharmaceutical industry
- Democratic system and public discourse
- Increasing demand for health services
- Willingness to pay for health
- Breakthrough on population front (TN, AP etc)
- Effective military style campaigns (smallpox, pulse polio)
- Wide network of RMPs

### **Challenges of the Future**

- Immunization coverage (TB: 68%, Measles: 50%, DPT: 70%, overall : 33%)
- Four major infectious diseases: Malaria, TB, HIV/AIDS, RHD
- Preventable blindness
- Population control large northern states
- Public health expenditure share
- Sanitation (70% households without toilets)

### **Challenges of the Future**

- Accountability in public health care
- High out-of-pocket health expenditure
- Alternative systems integration
- Unqualified PMPs
- Mounting cost of hospital care
- Decline in family care over-specialization
- Ideal vs Optimal care
- Health manpower training inadequacies
- Regional inequalities

### **Critical Issues**

- How to involve community in rural health care
- How to provide effective and affordable family care to urban populations
- How to promote public-private partnerships
- How to extend tertiary care to poor

### **Lessons of Past Experience**

- More expenditure need not mean better health
- Risk-pooling necessary for private care : but not feasible without compulsion and large organized labour
- Consumer choice and producer competition vital to reduce costs and improve efficiency
- Public health and private health are complementary
- Future health care should address demographic transition

### **Lessons of Past Experience**

- Community ownership, decentralization and accountability – key to better delivery
- Better health care delivery should be linked to massive employment generation
- Low-cost high-impact solutions are possible
- We have great strengths and abilities which can be leveraged at low cost

### **Agenda for Action**

- Raising an Army of Community Health Volunteers
- Strengthening the Primary Health Care Delivery System
- National Mission for Sanitation
- Taluk / Block Level Referral Hospitals for Curative Care
- Risk-Pooling and Hospital Care Financing
- Eight Task Forces

### Raising an Army of Community Health Workers

- Women from the community
- One VHW per 1000 population (a million gainfully employed)
- Urban Health Worker (UHW) in areas inhabited by low income and poor populations.
- 3 months' training (Union) + health kit + refresher courses
- Accountable to village Panchayat
- Honorarium of Rs.1000 / month
  - Jser charges as prescribed by Panchayat
  - Incentives for performance

### **Raising an Army of Community Health Volunteers**

### **Fund Requirements**

Training

- Rs.200 crores per year for training of VHWs/UHWs spread over three years
   – borne by the Union
- Honorarium
- : Rs 1200 crore per annum towards honorarium (shared equally by Union and states)
- Health kits : Rs 100 crore per annum health kit, a few generic drugs etc. (shared equally by Union and states)
- Refresher workshop: Rs. 50 crore per annum 2 refresher workshops – 3 days each (shared equally by Union and states)

### Strengthening of Primary Healthcare Delivery System

- Addressing shortage of doctors in 8 states
- Addressing shortage of other paramedical staff
- Direct Union Financing of Male MPWs
- Provisioning of 35 essential drugs in all PHCs
- Intensification of ongoing communicable disease control programmes
- Urban health posts
- New programmes for the control of non-communicable diseases
- Upgradation of PHCs in order to provide 24 hour delivery services

## Strengthening the Primary Health Care Delivery System

Male MPWs

Supply of listed drugs Intensification of ongoing disease control programmes

Urban health posts Control of non-communicable diseases Upgradation of PHCs for 24-hour delivery Supply of auto-destruct syringes

Total

Rs. 828 crores/year

Rs. 500 crores/year

Rs. 500 crores/year

Rs. 200 crores/year

- Rs. 260 crores/year
- Rs 480 crores /year
- Rs 60 crores / year

#### Rs. 2828 crores/year

### **National Mission for Sanitation**

- Great Sanitation Movement
- Health, hygiene, dignity and aesthetics
- A toilet for every household
- 100 million toilets in 5 years
- 50 million units with private funds + 50 million with subsidies

### National Mission for Sanitation

#### **Fund Requirements**

- 50 million toilets Rs. 12000 crore Union+States(one-time allocation)
- The Union's share will be Rs 8000 crore. Spread over 5 years at 10 million toilets a year, this will mean an allocation of Rs 1600 crore per year for the Union and Rs 800 crore per year for all states put together.
- Annual fund requirement for 5 years : Rs. 2400 crore.
- In addition, a national public health education programme and propagation of technology may cost Rs 100 crores per year. The Union may take up this campaign.
- Annual fund requirement for 5 years : Rs. 100 crore

### Taluk / Block Level Referral Hospitals

### **Referral Hospitals**

- One 30-50 bed referral hospital for every 100,000 population
  - Staff One Civil Surgeon, 3 or 4 Civil Assistant Surgeons, a dentist, 7 or 8 staff nurses and 2 paramedical personnel
- To be controlled by the local government (district panchayat or town/city government).
- Recruitment, appointment, control and financial provision by local government, with full assistance from state and Union governments in the form of grants

### Taluk / Block Level Referral Hospitals for Curative Care

**Fund Requirements** 

• Capital cost of 7000 CHCs at Rs. 1 crore each =

Rs. 7000 crores

Annual cost (spread over five years) = Rs. 1400
 crores

### **Risk Pooling and Hospital Care Financing**

- Traditional health insurance is not an answer for health care requirements of poor
- Most of the disease burden is a consequence of failure of primary care
- Public health system is in disarray
- National health insurance will further strengthen private providers at the cost of public exchequer

### Health Insurance – Objectives

- Strengthen public health care
- Raise resources innovatively and make the programme sustainable.
- Ensure access and quality of service to those with no influence or voice
- Create incentives and risk-reward system to promote quality health service delivery
- Encourage competition among health care providers
- Ensure choice to patients among multiple service providers
- Encourage public-private partnerships

### **Risk-Pooling and Hospital Care Financing**

- Financing by the Union, State and citizens (those above poverty), pooling Rs. 90-100 per capita
- Citizens' share to be collected by the local governments as cess/tax
- Pooling of the money at the District level with a new authority District Health Board (DHB) under the overall umbrella of elected local governments
- Patients will have a choice to visit any public hospital
- There will be no separate budget for wages and maintenance, or new equipment
- The public hospital care costs will be reimbursed by DHB/ money follows the patient
- Reimbursement will be based on standard costs and services

### **Risk-Pooling and Hospital Care Financing**

- Where necessary DHB will involve private providers on the same basis
- A phased programme will be evolved for existing public hospitals to give time for transition
- A part of the fund (15%) will be separately administered for tertiary care / teaching hospitals at the State level
- Patients can go to tertiary hospitals only in emergencies or upon referral by secondary care hospitals
- All vertical programmes will be integrated and controlled at DHB level
- There will be an independent Ombudsman in each district
- There will be regular health accounting to trace expenditure flows, analyze costs and benefits, and demand and supply
- This will be the precursor of a National Health Service which serves all people at low cost

### **Risk-Pooling and Hospital Care Financing**

#### **Funding Requirements**

Risk-pooling: from Union and states : Rs. 6000 crore per annum Less current maintenance cost of public hospitals (estimated)

Additional Requirement \* **Community Based Health** Insurance

Total

- : Rs. 3500 crores / annum
- : Rs. 2500 crores / annum
- : Rs. 100 crores / annum
- : Rs. 2600 crores / annum

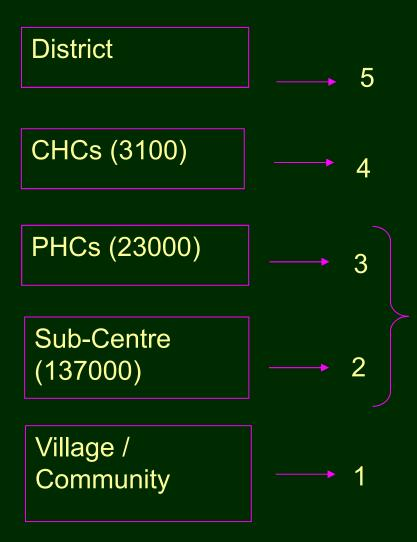
\* Rs. 3000 Crore will be raised separately as local taxes.

### **Task Forces**

- Reproductive and child health and birth control in high fertility states
- Convergence and integration of services
- Medical education and Medical Grants Commission
- Training of Voluntary Health Workers
- Regulation of medical care and medical ethics
- Regulation of medical profession
- Accreditation and integration of rural medical practitioners (RMPs) into health system
- Health financing mechanisms

### **Interventions Proposed**

#### **Current Structure**



#### **Interventions Proposed**

District Health Board +District Health Fund

+ Integrate all vertical programs

7000 New CHCs + Funding only for services delivered

Supply of drugs + Improvement of facilities + Strengthening programs Multipurpose Health Workers (Fill all vacancies) + Drug supply

100 million household toilets(50 million with government subsidy)1 million VHWs / UHWs + Training + Kits

### Total Funding Requirement for Health Care Interventions

The above five recommendations are in line with the commitments made under the NCMP in health sector. As stated earlier, they are in addition to the ongoing programmes and the Tenth Plan commitments. The total costs (excluding capital costs for sanitation and referral hospitals) will be of the order of Rs. 7000 crore per annum – about 0.23% of GDP

- The total estimated financial outlay of these proposals is as follows:
- Community Health Workers (Recurrent cost)

Total

- Strengthening Primary Health care (Recurrent cost) Rs. 2828 crores/year
- National Sanitation Mission (Capital cost)
- First Referral Hospitals (Capital cost)
- Risk-pooling and Hospital care financing

(Recurring cost)

Rs. 2600 crores/year

Rs. 1550 crores/year

Rs. 2500 crores/year

Rs. 1400 crores/year

Rs.10878 crores/year

### National Health Mission – Issues to be Resolved

1. National or Rural ?

3.

- 2. Benchmarks and minimum standards of care and access all over India or in select states?
  - a. Community health volunteers (ASHA) 1 million (one per habitat) or 2,50,000;
  - b. Volunteers to be paid honorarium or not
- 4. PHC impediments specifics

### National Health Mission – Issues to be Resolved

5. First Referral Units at 1/100000 – how many to be built?

7000 or 2000? and in how many years?

6. Household toilets – part of health mission or separate?

7. Hospital care costs and risk pooling

- do we need more of the same

or

### National Health Mission – Issues to be Resolved

- 8. District Health Board its statutory status/role
- 9. Monitoring and accountability of PHCs and hospitals What is the mechanism?
- 10.Budgeting implications for health interventions current allocations adequate

or

do we need more (both Union and states), and if so where is the money?

"Politics encircles us today like the coil of a snake from which one cannot get out, no matter how much one tries "

- Mahatma Gandhi